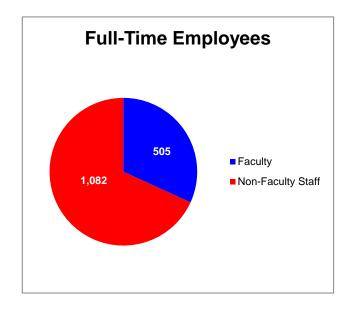
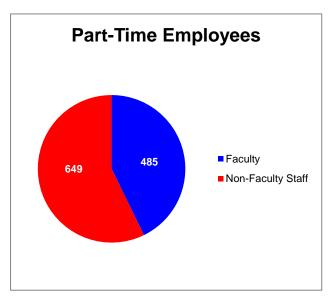


Duquesne University Employees by Occupation Category, Gender and Status (cont.)

Fall Semester 2017

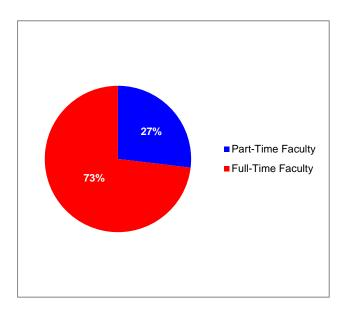




Duquesne University Credit Hours Taught by Faculty Status

Fall Semester 2017

| | Credit Hours Taught | Percentage |
|-------------------|---------------------|------------|
| Part-Time Faculty | 31,618 | 27% |
| Full-Time Faculty | 85,937 | 73% |
| Total | 117,555 | 100% |



Source: Fall 2017 IPEDS Human Resources Survey